

International Petrochemical Industry Forum

13 September 2018 | Chengdu, China

Paul Pang

Vice President \ IHS Markit\ APAC Oil, Mid-down Streams, and Chemical +86 21 24229016 paul.pang@ihsmarkit.com



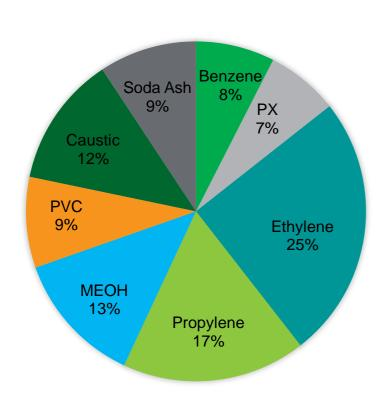


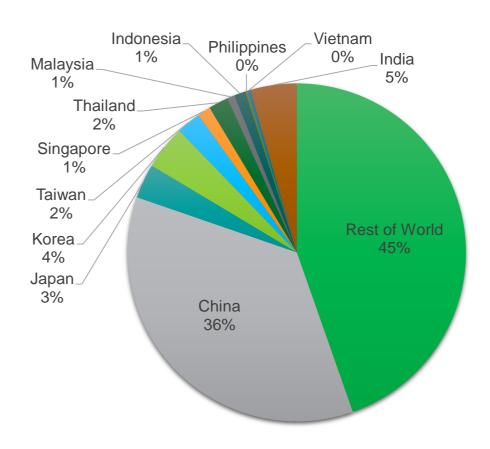
Asia Chemical Industry Overview




Asia is by far the largest market

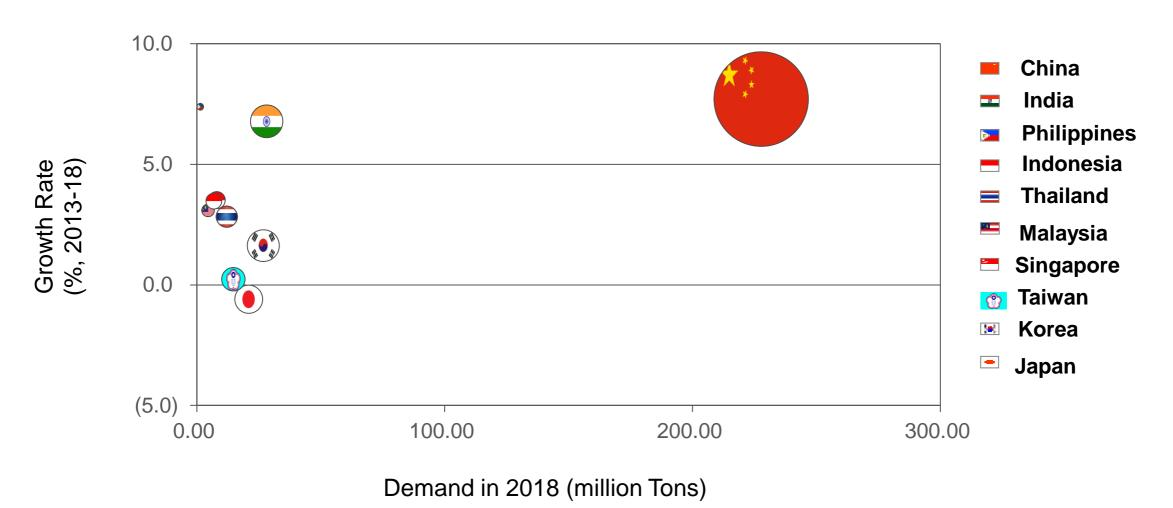
World total demand in 2018 = 639 million tons







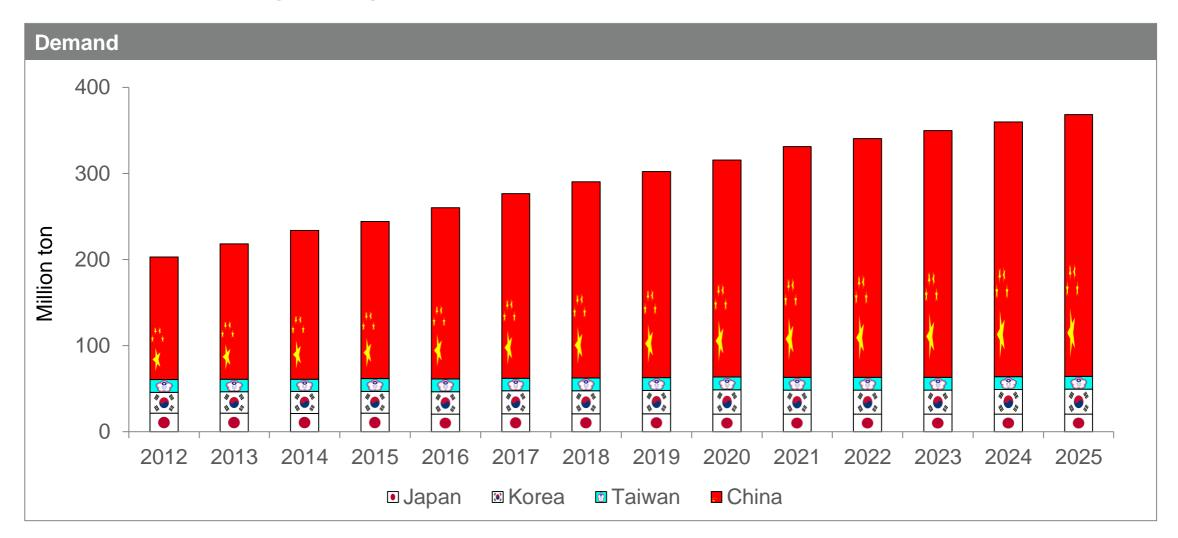
Asia market is a very diversified



Confidential. © 2018 IHS Markit®. All Rights Reserved.



China is the only growing country in Northeast Asia



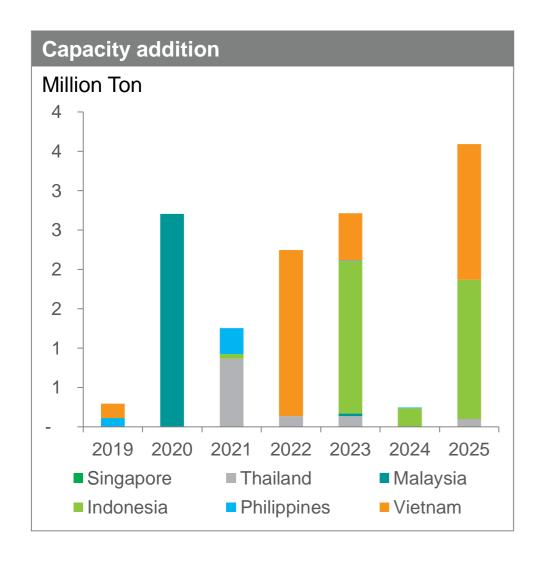


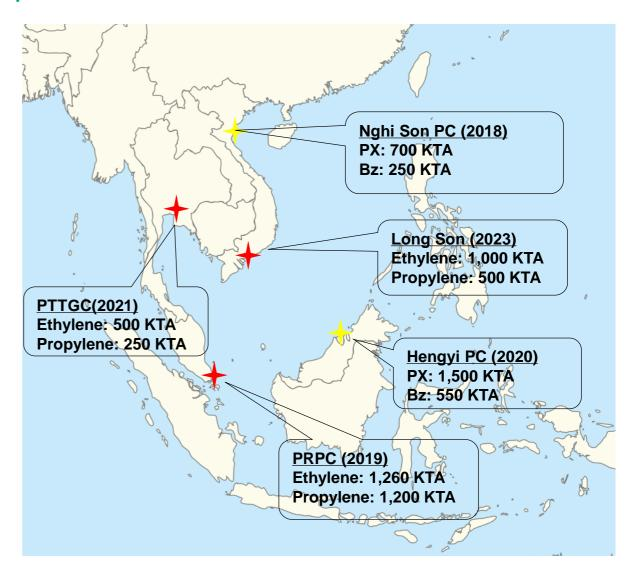
Southeast Asia/India is growing but from a small base





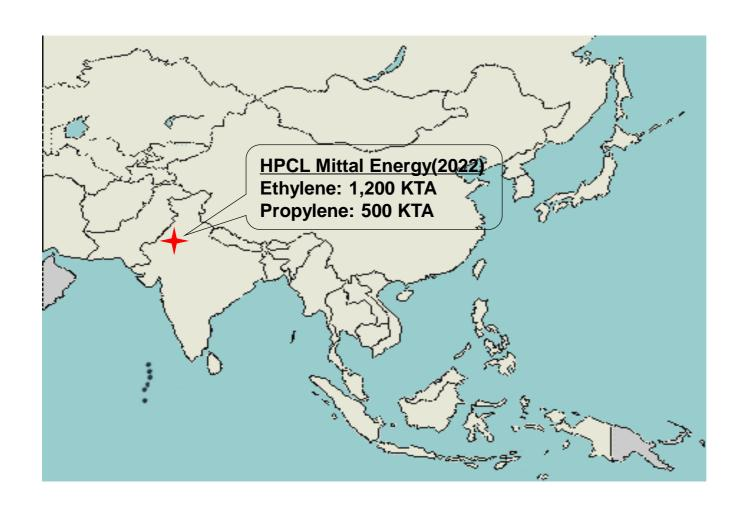
SEA: Multiple projects are constructed or planned







India: quiet but there likely be more projects coming after 2020

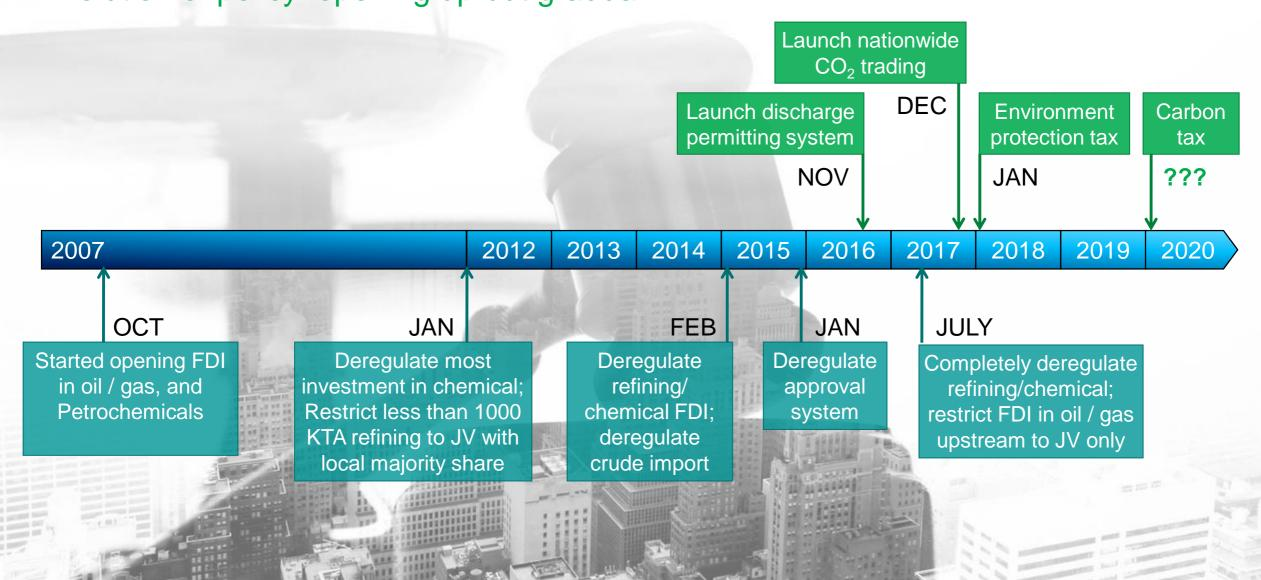




China Highlight



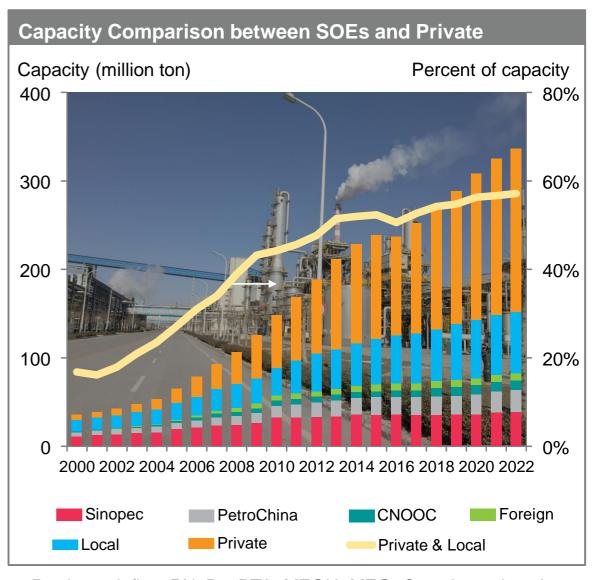
Evolution of policy: opening up but gradual





Private investment is leading the growth

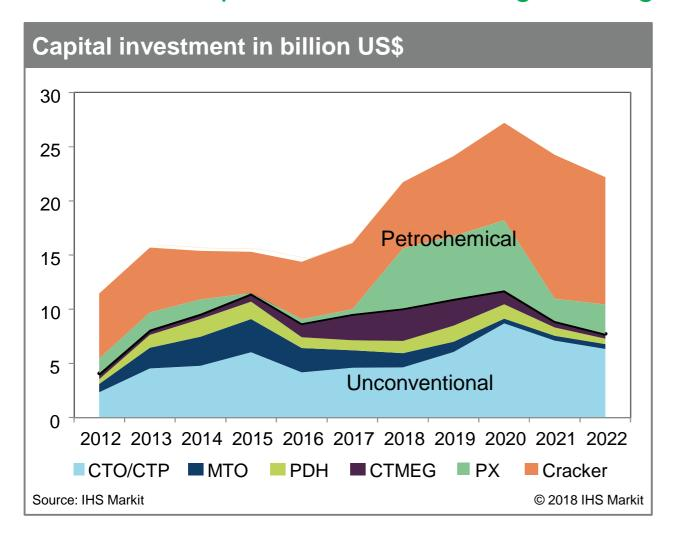
- Policy change paves way for private investment
- Private companies are more nimble and efficient
- Strong entrepreneurship
- Grow big to survive: eat or be eaten



Product: olefins, PX, Bz, PTA, MEOH, MEG, Caustic, soda ash



Conventional petrochemical leads growth again

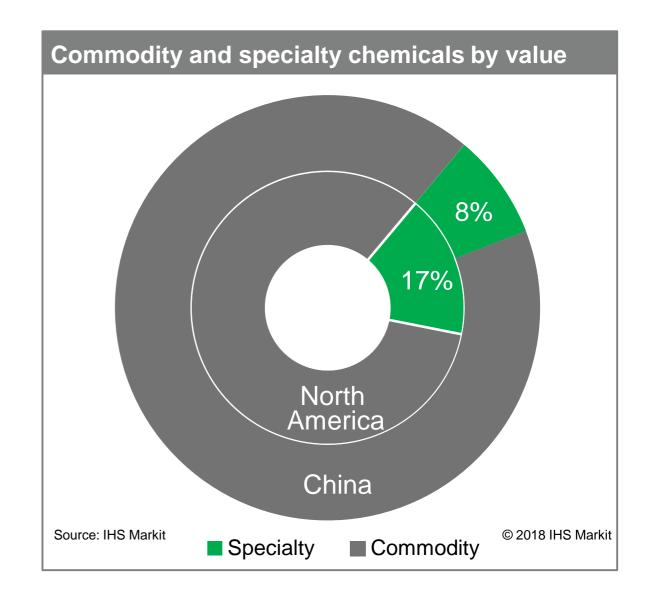


- Coal chemicals
 - High CAPEX
 - High emission
 - Less policy incentives
 - Competitive cash cost
- Conventional
 - High profitability
 - Lowered entry barriers

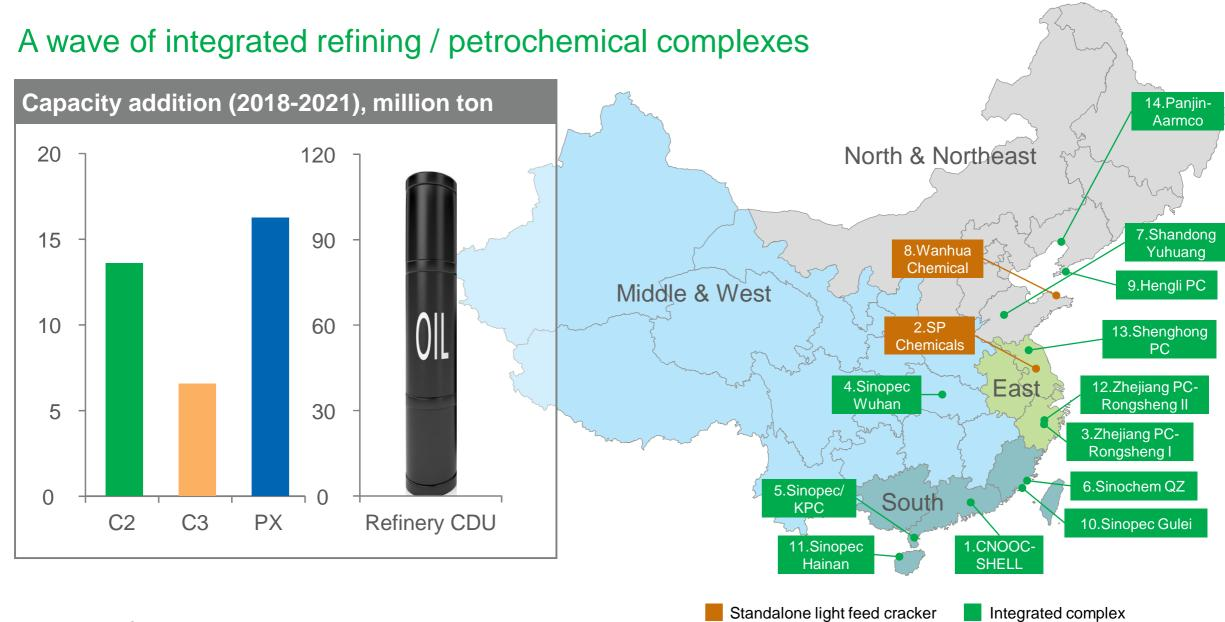


Commodity versus specialty

- Strong in commodity but weak in specialty
- Short-term focus investment strategy
- Short history in the business
- Insufficient investment into R&D, due to poor IP protection

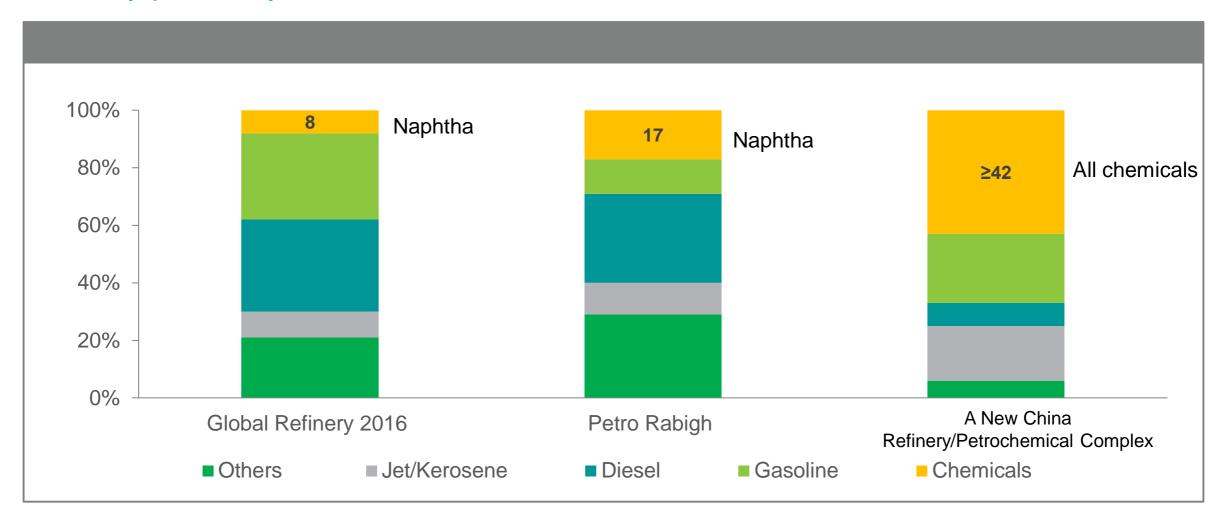








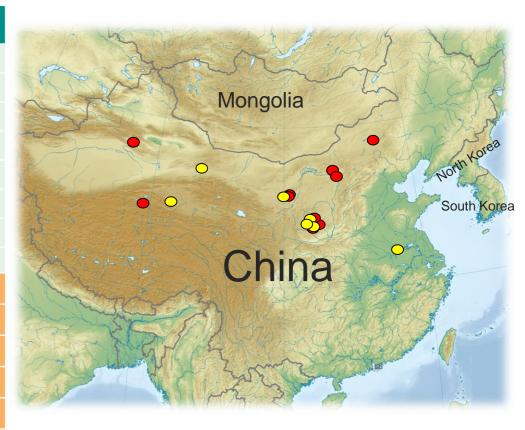
Refinery product yields





CTO projects

No.	Name	Cap./KTA	Startup	Status
1	SXYCPC-Yan'an E&C	700	Mid-2018	Constructing
2	Huating Coal Group	200	Apr-2018	Constructing
3	Baofeng Energy phase 2	600	Nov-2019	Constructing
4	Zhong'an Coal Chem.	600	Oct-2019	Constructing
5	Shanxi Coking Corp.	600	Apr-2020	Constructing
6	Yulin Energy & Chem.	600	Apr-2020	Constructing
7	Qinghai Damei	600	Mid-2021	Constructing
Total		3,900		
1	Baotou Shenhua	630	Apr-2022	Planning
2	Qinghai Mining	670	Mid-2022	Planning
3	Sinopec Zhijin	600	2022	Planning
4	Shenhua Ningmei&SABIC	700	Jul-2023	Planning
5	China Coal Yuheng	600	Mid-2023	Planning
6	CPI/Total JV	890	2024	Planning
7	Sinopec Hebi	600	2024	Planning
Total		4,690		

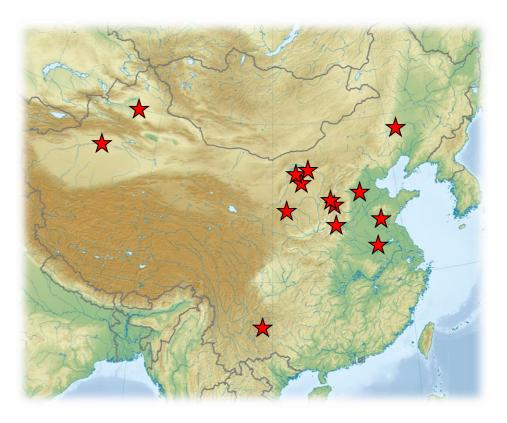


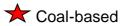
- In operation
- Under construction



A wave of CTMEG projects is coming

Existing CTMEG capacity		2,075 KTA		
		Capacity KTA	On stream	
1	CNSG Hong Si Fang	300	2018	
2	ECO Coal Chemical	240	2018	
3	Jiutai	100	2018	
4	Yongjin Xinxiang	200	2018	
5	Xinjiang Tianye	100	2018	
6	Xinhang Energy	100	2018	
7	Xinjiang Tianying	150	2018	
8	Qianxi	300	2018	
9	Hualu Hengsheng	500	2019	
10	Huiteng Energy	400	2019	
11	Xiangkuang Hongtong	200	2019	
12	Binzhou Chem	300	2019	
13	Connel	300	2019	
14	Xinjiang Tianye	600	2020	
Total		3,790		
Planned capacity		> 5,000 KTA		








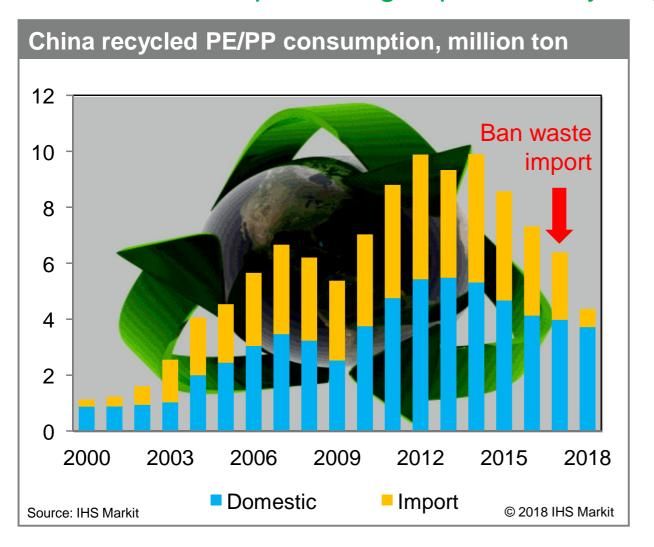
Pollution issue: too serious to be ignored further


- Nation-wide carbon trading
- "Gas for coal" in "2+26" regions
- Enforcement of new regulations
- Ban on waste imports





Ban on waste import: a big impact in recycling materials



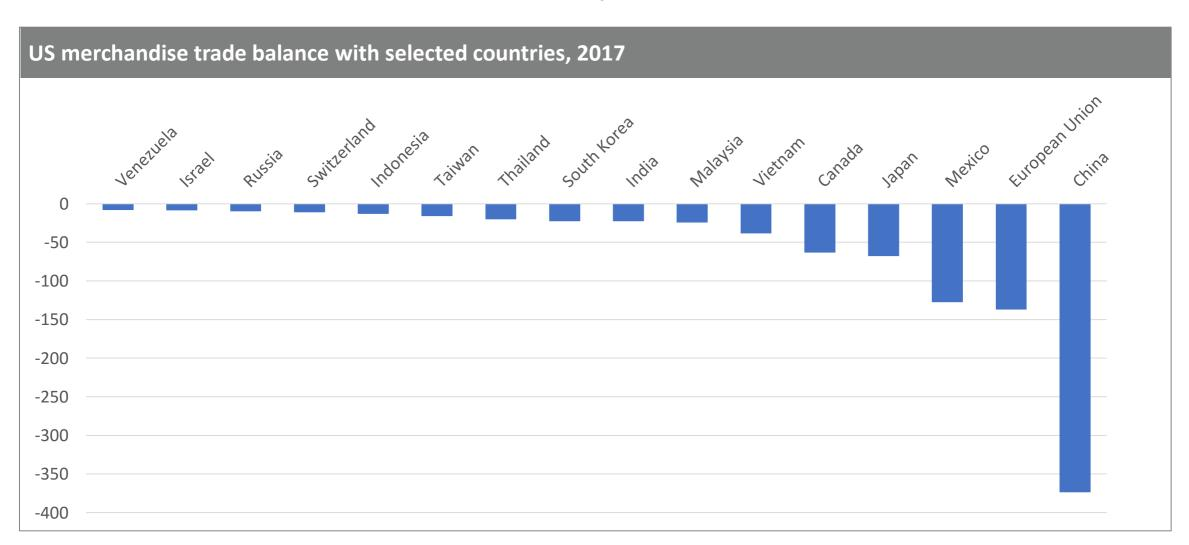




Trade Friction between China & America



The U.S. has trade deficit with many countries





China and U.S. trade balance

	China		America	
	Bil. USD	% GDP	Bil. USD	% GDP
GDP	12,217		19,391	
Commodity export	2,280	18.7	1,546	8.0
Commodity import	1,832	15.0	2,343	12.1
Net export	448	3.7	-797	-4.1
Export to US/China	434	3.6	130	0.7

Date sources: Trade date from IMF, GDP data from IHS Markit

Note: Corresponding export and import data between trading partners are frequently inconsistent in the IMF Direction of Trade database, due to "difference in 1) classification concepts and detail, 2) time of recording, 3) valuation, and 4) coverage, as well as 5) processing errors". Source: http://datahelp.imf.org/knowledgebase/articles/484353-why-do-the-exports-of-country-a-to-country-b-not-e



The impact of trade friction to China

- The direct impact from current tariffs is insignificant.
- However, unpredictability and hostile stand of Trump post a risk of further escalation.
- Escalated trade war will not only impact China, but also these countries in the supply chains.
- In the worst case, China may retaliate with other measures beyond tariff.
- There is a high probability that both countries will make compromises to come to a resolution.



Key takeaway

- Strong margins supporting acceleration in new capacity additions.
- Asia chemical industry is very diversified, and continues to be the fastest growing region.
- China will continue driving global demand and capacity expansion.
- Threats to the positive outlook include escalating protectionist trade rhetoric, geo-politics, rising energy costs....

IHS Markit Customer Care

CustomerCare@ihsmarkit.com

Americas: +1 800 IHS CARE (+1 800 447 2273)

Europe, Middle East, and Africa: +44 (0) 1344 328 300

Asia and the Pacific Rim: +604 291 3600

Disclaimer

The information contained in this presentation is confidential. Any unauthorized use, disclosure, reproduction, or dissemination, in full or in part, in any media or by any means, without the prior written permission of IHS Markit Ltd. or any of its affiliates ("IHS Markit") is strictly prohibited. IHS Markit logos and trade names contained in this presentation that are subject to license. Opinions, statements, estimates, and projections in this presentation (including other media) are solely those of the individual author(s) at the time of writing and do not necessarily reflect the opinions of IHS Markit. Neither IHS Markit nor the author(s) has any obligation to update this presentation in the event that any content, opinion, statement, estimate, or projection (collectively, "information") changes or subsequently becomes inaccurate. IHS Markit makes no warranty, expressed or implied, as to the accuracy, completeness, or timeliness of any information in this presentation, and shall not in any way be liable to any recipient for any inaccuracies or omissions. Without limiting the foregoing, IHS Markit shall have no liability whatsoever to any recipient, whether in contract, in tort (including negligence), under warranty, under statute or otherwise, in respect of any loss or damage suffered by any recipient as a result of or in connection with any information provided, or any course of action determined, by it or any third party, whether or not based on any information provided. The inclusion of a link to an external website by IHS Markit is not responsible for either the content or output of external websites. Copyright © 2018, IHS Markit. All rights reserved and all intellectual property rights are retained by IHS Markit is not responsible for either the content or output of external websites.

