

Global Olefin Market Outlook

13 September 2018 | Chengdu, China

William Chen

William.chen@ihsmarkit.com





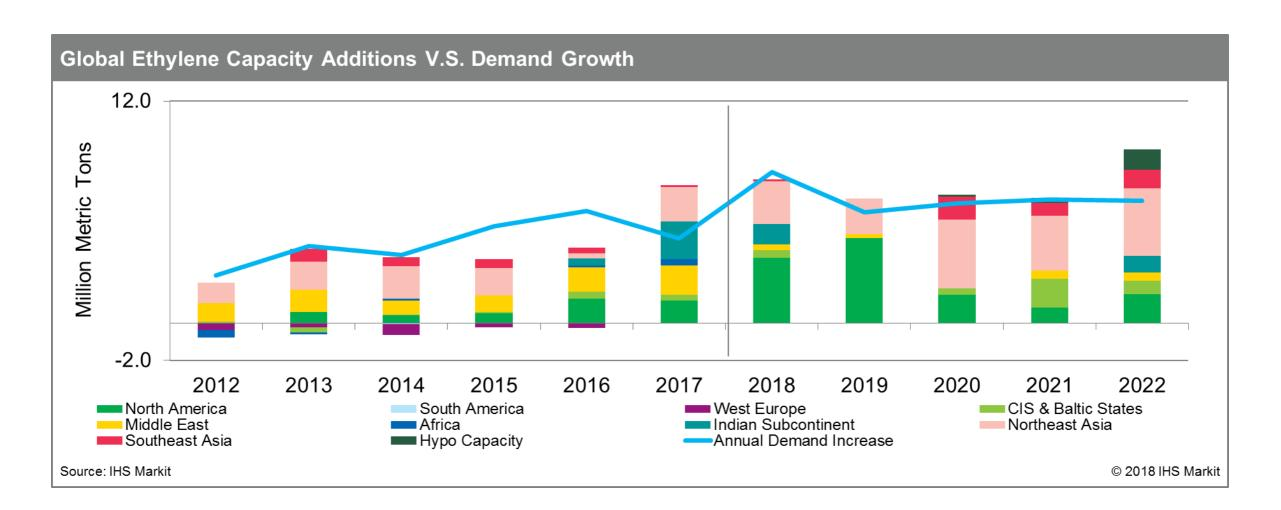








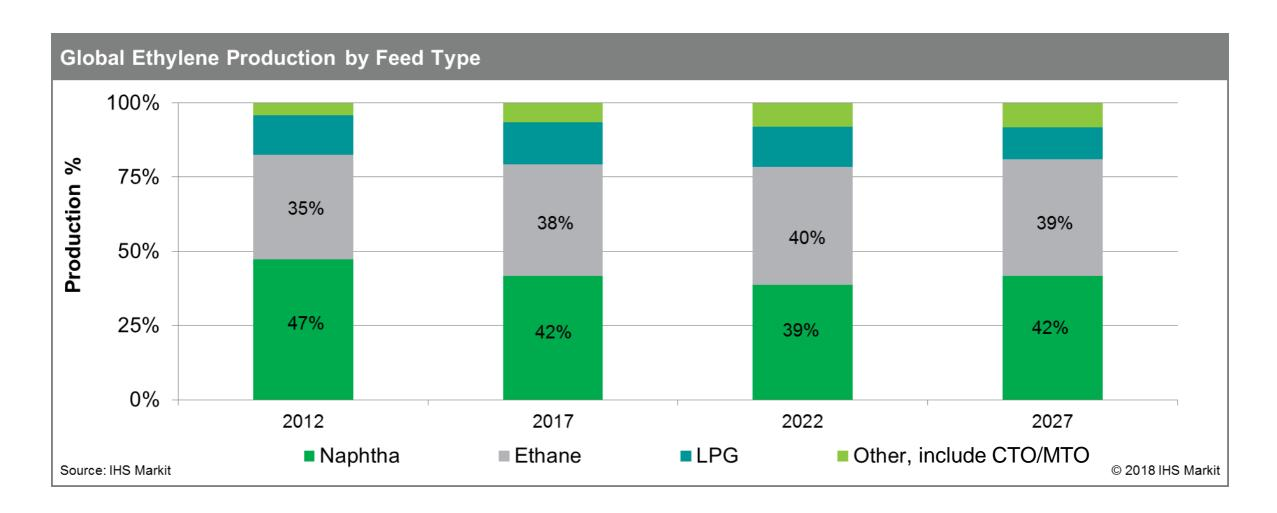
Global ethylene: 2017-2022 both supply and demand are growing rapidly







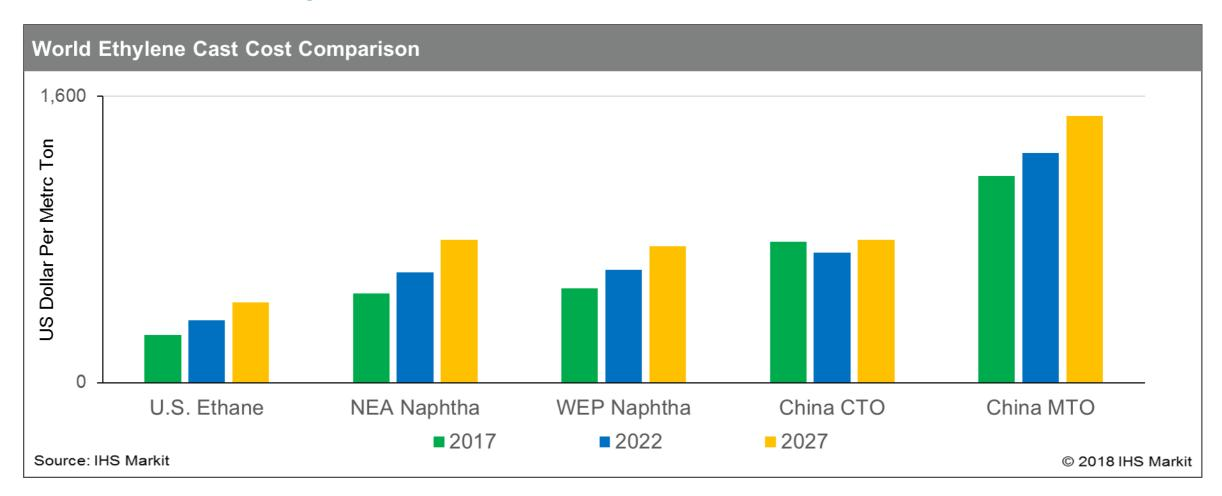
World: ethylene feed type: a shift from Liquids – return to Naphtha







Increased US ethane demand drives ethane price higher, reducing overall investment advantage







North America ethylene capacity growth --- are there enough ethane?



Starting	Company	Location	Capacity KTA
2016-17	5 projects	NAM	~4 million
Q2-18	ChevronPhillips	Cedar Bayou, TX	1,500
Q3-18	ExxonMobil	Baytown, TX	1,500
Q4-18	Indorama	Lake Charles, LA	420
Q1-19	Formosa	Point Comfort, TX	1,250
Q1-19	Shin-Etsu	Plaquemine, LA	500
Q1-19	Sasol	Lake Charles, LA	1,550
H1-19	LACC	Lake Charles, LA	1,000
H1-20	Total/Nova/Borealis	Port Arthur, TX	1,000
H2-21	Shell	Monaca, PA	1,500
	10,220		
	14,700		

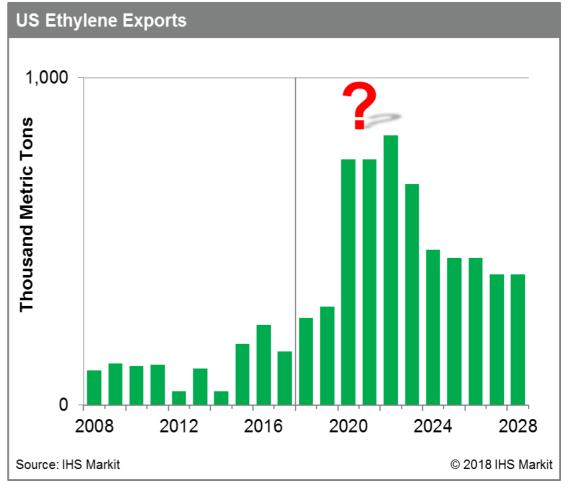
2018-2030 Total ethane availability is for 20 - 22 million tons of ethylene





New USGC ethylene logistics will add structural demand

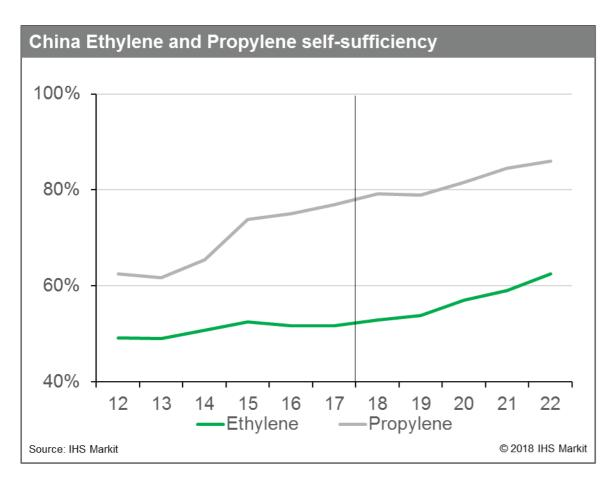


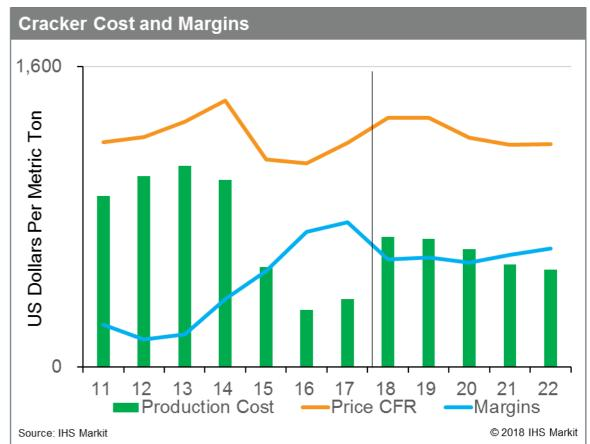






China: low ethylene self-sufficiency with high cracker margins





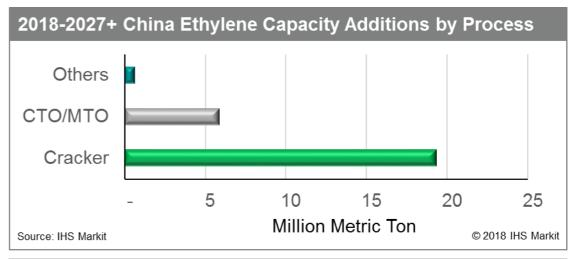


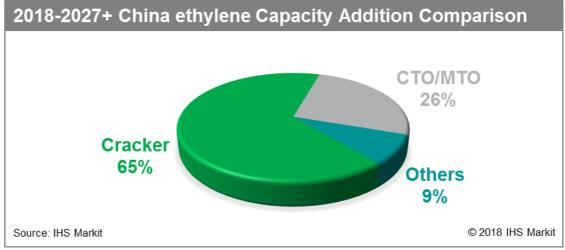


Strong margins are driving more investment on crackers

2018-2027+,19 mmt ethylene cracker and 6 mmt CTO/MTO ethylene are on the way



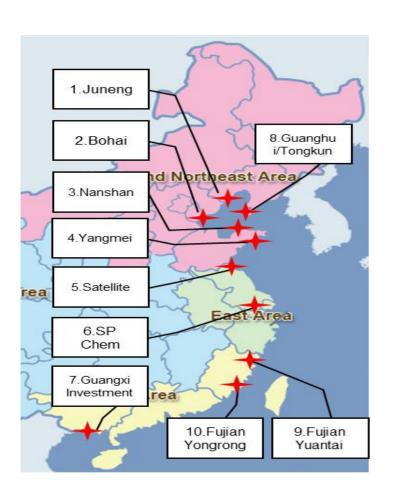








Many ethane crackers with importing ethane are under planning



No.	Company	Ethylene/ KTA	Consume Ethane/KTA	Status
1	Juneng Heavy Industry	2,000	2,600	EIA
2	Bohai Chemical	1,000	1,300	FS
3	Nanshan Group	2,000	2,600	EIA
4	Yangmei Hengyuan	1,500	2,000	FS
5	Satellite PC	2,500	3,250	EIA
6	SP Chemicals	650	270	Constructing
7	Guangxi Invest./Huayi	1,000	1,300	FS
8	Guanghui/ Tongkun	2,000	2,600	FS
9	Fujian Yuantai	2,000	2,600	FS
10	Fujian Yongrong	1,500	1,950	FS
	TOTAL	16,150	20,470	





Ethane cracker in China could be competitive, but many risk factors

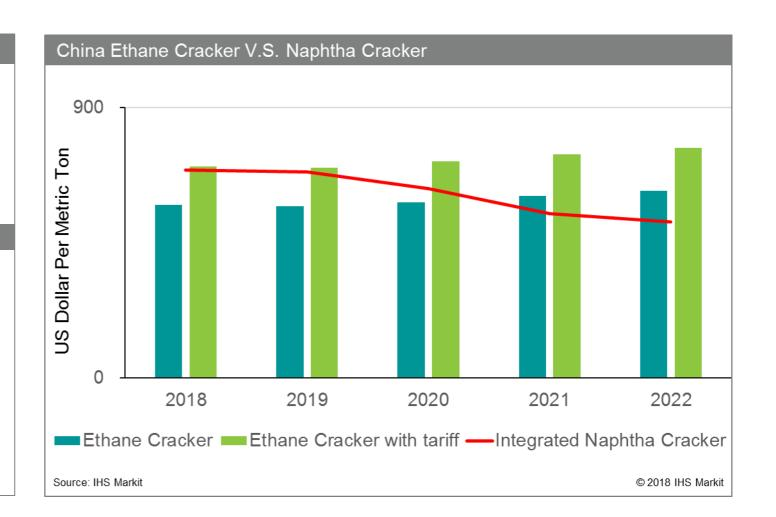
Pro

- ✓ Lower capital cost.
- ✓ Highly environmentally friendly.
- ✓ High ethylene yields.
- Strong ethylene margins.
- Mature process/technology.
- ✓ World largest scale.

Con

- X Highly rely on imports from US.
- X Location limits in coastal area.
- X Ethane prices will rise along with demand increase.
- X Compete with Europe and India.
- X Low crude oil prices and low cost on-purpose production competition.
- X Infrastructure and logistics are key restrictions.

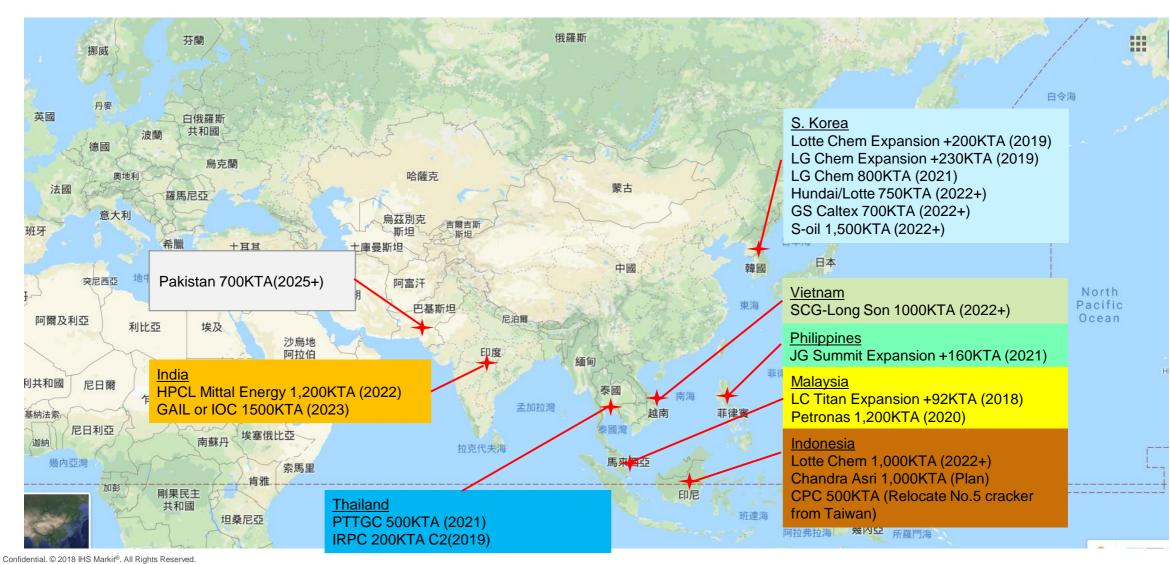
Export terminal, VLEC, Import terminal







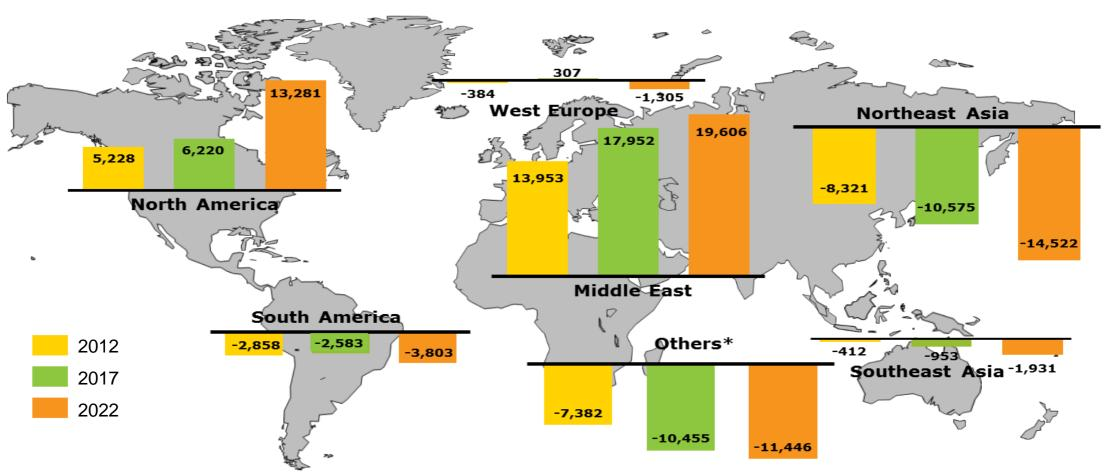
Many new crackers in other Asia, with 13 mmt ethylene in 2018-2027







Global ethylene net equivalent trade




*Others: Africa, Indian Sub., CIS & Baltic, Central Europe



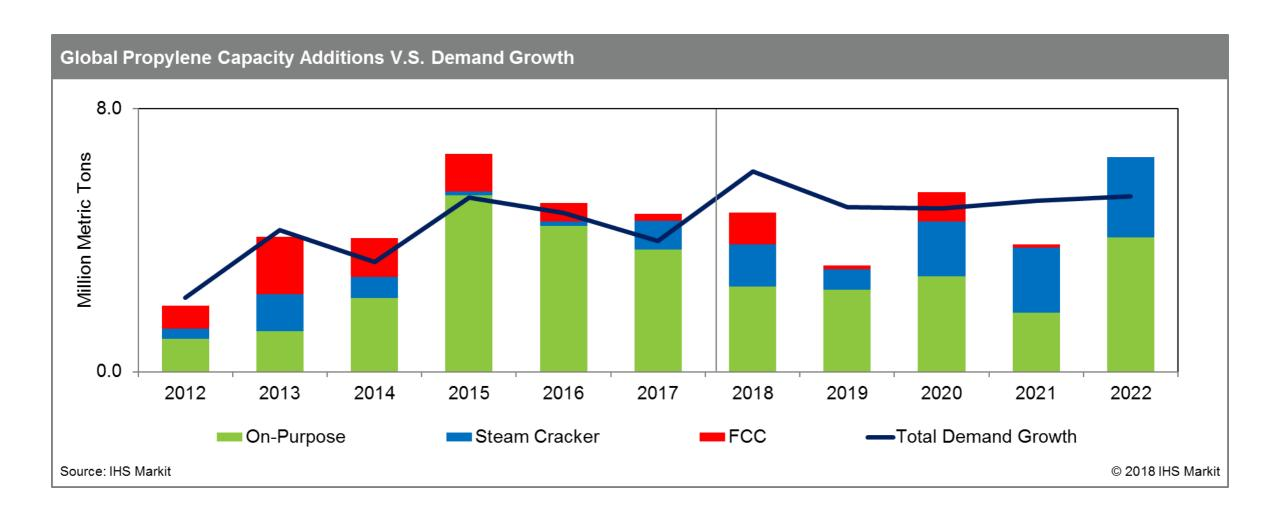








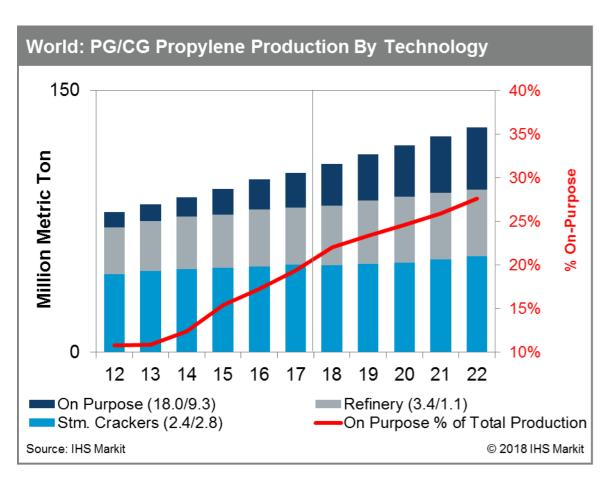
Relatively long balance in global propylene market may tight up slightly

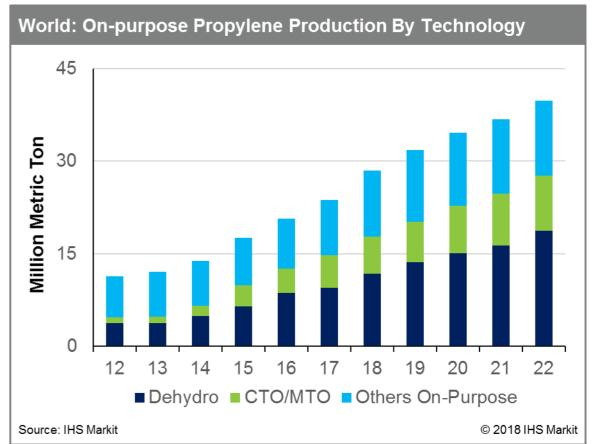







On-purpose at critical mass; Ample propane drives PDH

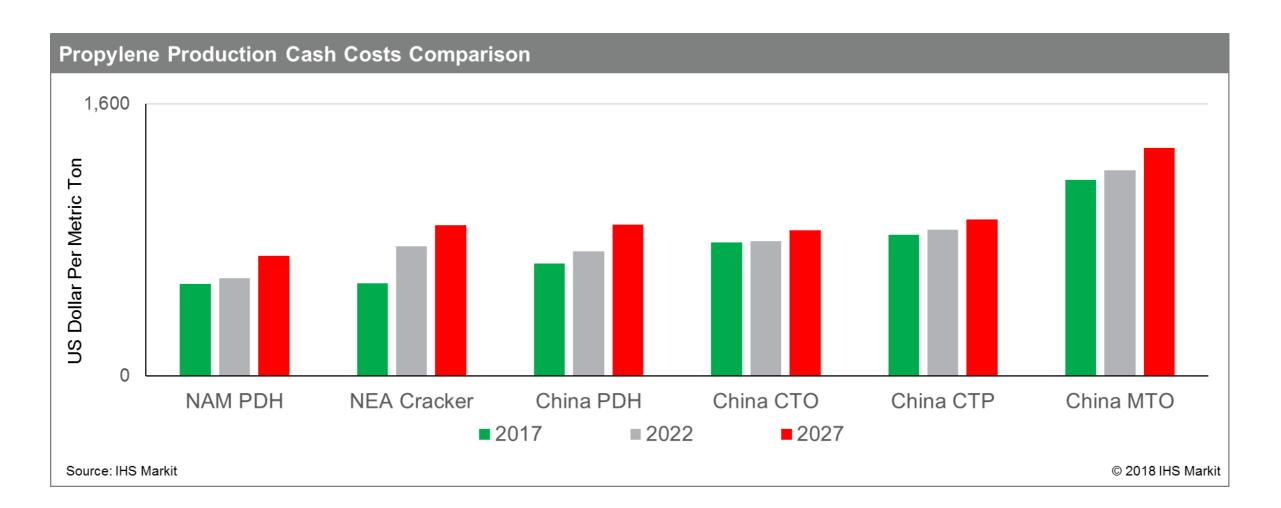








Propylene production cost comparison: PDH remain competitive

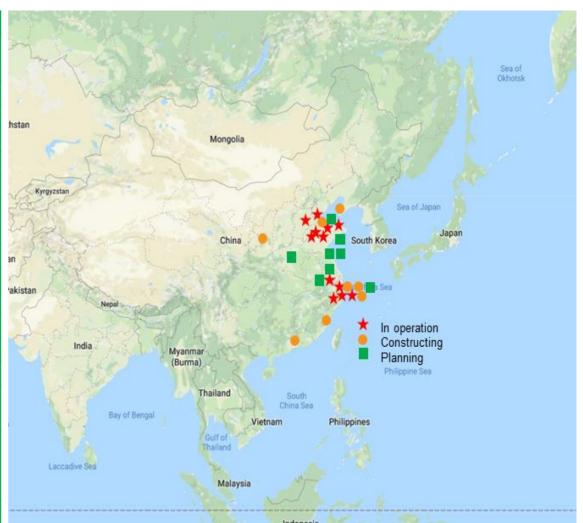






More PDH are coming

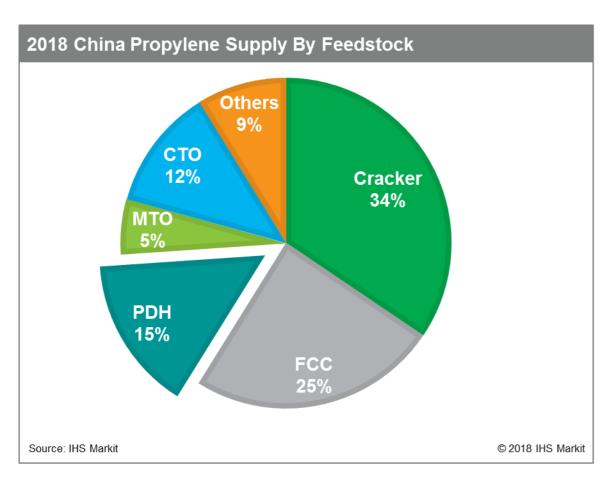
No.	COMPANY	C3 Capacity (KTA)
12 projects	2013-2017	5,280
In operation	8 PDH, 4 PDH/BDH	5,200
1	Fujian Meide PC I	660
2	Wantong PC	120
3	Zhejiang PC	600
4	Zhejiang Satellite PC II	450
5	Hengli PC	300
6	Dongguang Juzhengyuan	600
7	Ningbo Fuji II	660
8	Shaanxi Yanchang PC	100
	Total constructing	3,490
9	Zhejiang PC II	600
10	Yangzijiang Petchem	660
11	Satellite Lianyungang	750
12	Jinneng Qingdao	750
13	Haiding Pizhou	600
14	Oriental Energy Lianyungang	660
15	Henan Nanpu	200
16	Shandong Tianhong	450
17	Shandong Huifeng	250
	Total planning	4,920

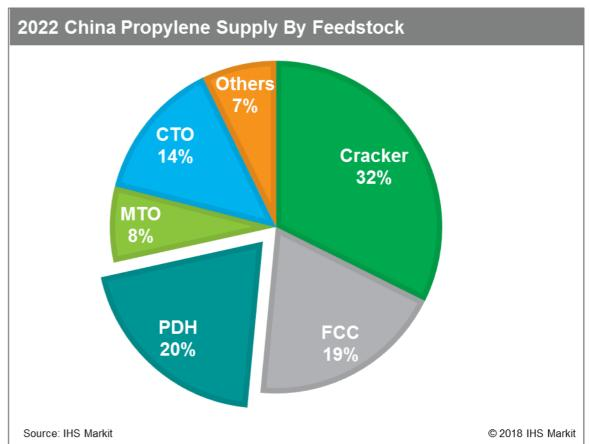






China PDH propylene supply even growing faster than cracker

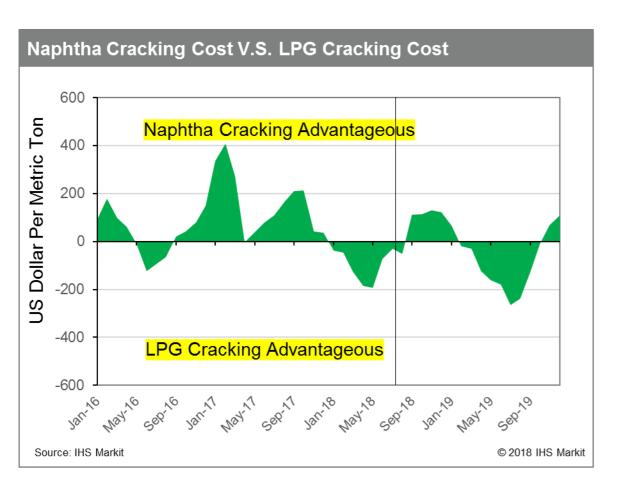


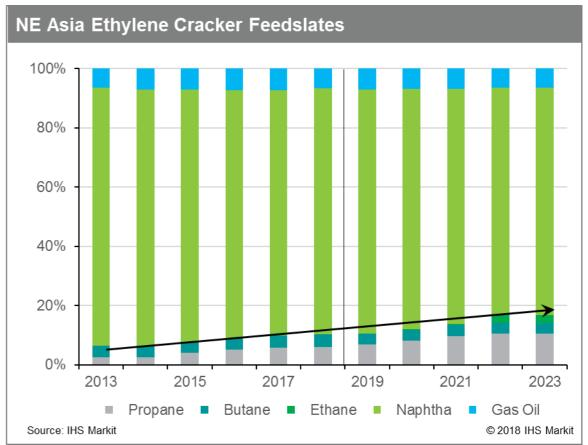






Crackers in NE Asia are increasing propane use

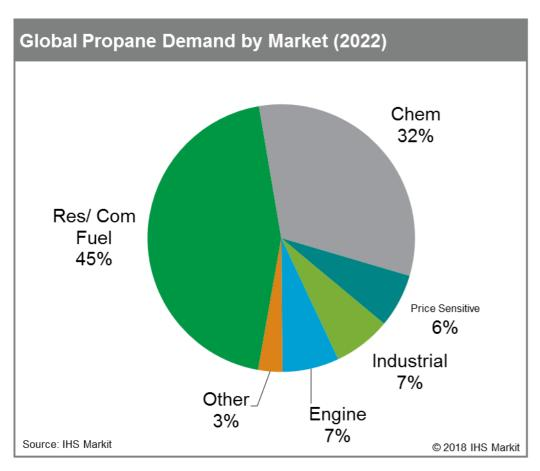


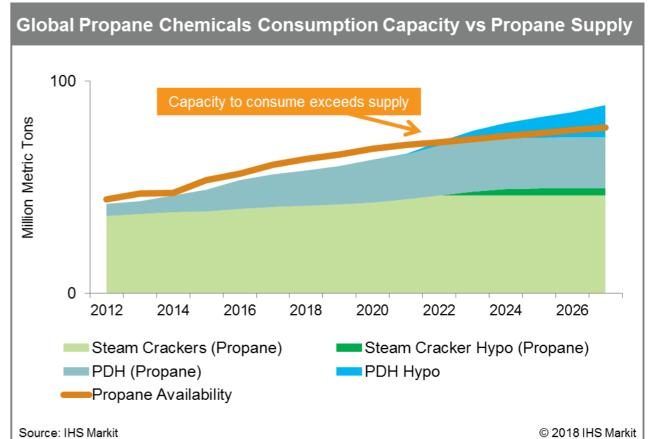






Can propane supply meet chemical demand?

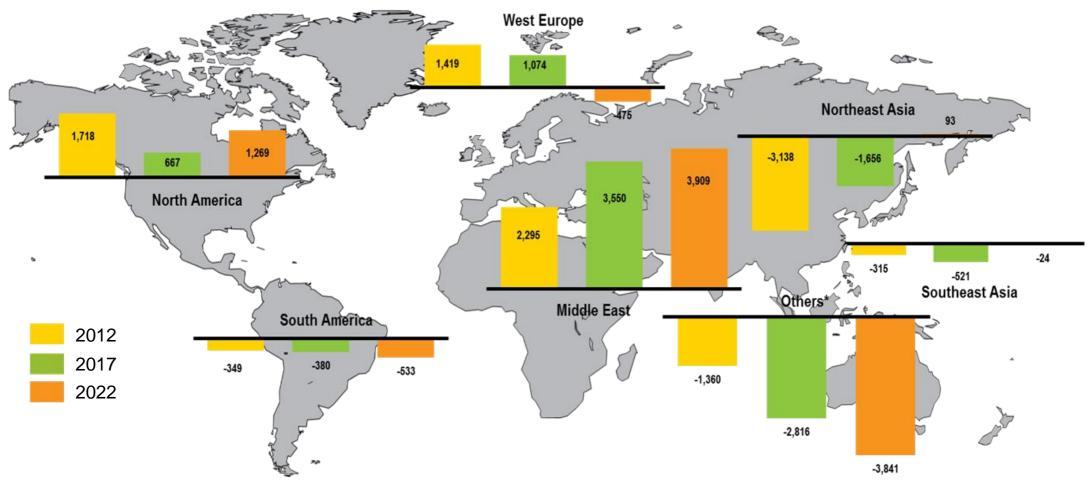






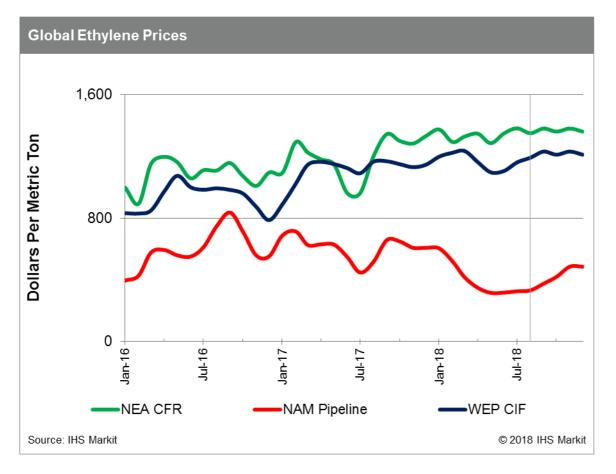


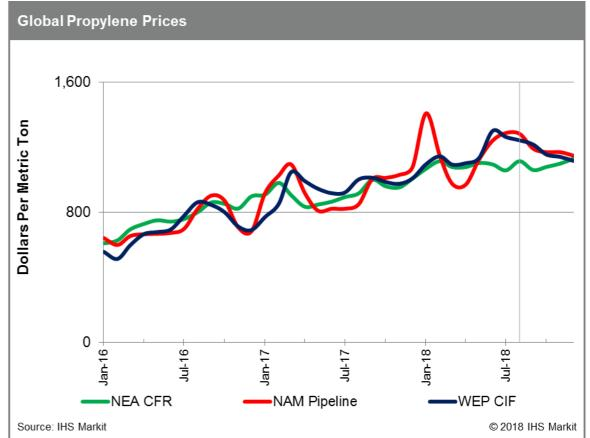
Global propylene net equivalent trade






Global Olefin Price forecast







Conclusion



- > Strong demand and margins drive more investments. Cracker and PDH lead capacity growth. Question is can ethane and propane supply meet strong chemical demand growth?
- > US is promoting ethylene monomer exports in addition to ethylene derivatives. However, the US-China tariff has put this business into high uncertainty.
- > China ethane cracker has many risk factors. Supply side is the key restraint though demand is there.
- > Strong investment in Asia olefin market will improve Asia sufficiency, but, China ethylene will remain short in the forecast period.
- > Long balance in propylene is easing down. But, aggressive PDH investment in China may weigh on global propylene market again.